

SCHEDULE OF CLASSES

Search for classes by Subject, College, or General Education Requirement

By Subject

A

P

- Philosophy (PHIL)
- Physical Science (PHSC)
- Physics (PHYS)
- Political Science (POSC)
- Psychology (PSY)
- Public Policy & Administration (PPA)

By GE Requirement

B

Area C: Arts and Humanities

- Arts: Arts, Cinema, Dance, Design, Film, Music, Theatre (C1)
- Humanities: Literature, Philosophy, Languages Other than English (C2)
- Explorations in the C1 Arts or C2 Humanities (C3)
- Upper Division in Arts or Humanities (UD C)

A

Select desired "Subject" for a list of courses offered that term

B





If searching to fulfill a certain **GE requirement**, select the designated GE Requirement for a list of courses

SELECT YOUR COURSE

Be mindful of the highlighed areas below before you enroll

PHIL 160 - ETHICS AND SOCIETY

3 Units GE AREA: C2

| SEC. | CLASS # | NO MATERIAL COST | RESERVE CAPACITY | CLASS NOTES | TYPE | DAYS | TIME | OPEN SEATS as of 06/06 05:02:20 | LOCATION | INSTRUCTOR | COMMENT |
|------|---------|------------------|---|-------------|------|------|--------------|---|-------------|---------------|---|
| 01 | 2283 | |  | 305 | LEC | NA | NA |  | ONLINE-ONLY | Dieveney P | Class instruction is: Asynch. Online-No Meet Times. |
| 02 | 2281 | | | | LEC | TuTh | 9:30-10:45AM |  | LA5-149 | Staff | Class instruction is: Face to Face - On Campus. |
| 03 | 2282 | | | | LEC | TuTh | 11-12:15PM |  | LA5-149 | Rosenkrantz M | Class instruction is: Face to Face - On Campus. |

1

View the **GE Designation** for this course

2

Orange circles and desk symbols identify the course sections that have some reserved seats for specific student groups

3

Check if the course is going to be offered **on campus** or **ONLINE-ONLY**

4

Find more information on the course or for reserved seating, on the "**COMMENT**" section

Locate the **Class #** and log into your **Student Center** to fully enroll into the course

MYCSULB CLASS SEARCH

Filter your class search by days/times, GE requirement, or Modes of Instruction

1

In your CSULB Student Center, click "**Search**" under Academics tab

2

Under "**Course Number**" drop-down:

- Select "**Less Than or Equal To**"
- In box, type "**299**"

3

Click on the arrow to expand "**Additional Search Criteria**"

4

To find GE courses:

- Select "**General Education**" from "**Course Attribute**"
- Select designated "**GE AREA**"
Example: "**GE AREA: Fine Arts**"

1

Search for Classes

Institution

CSU Long Beach

Term

Fall 2022

Select at least 2 search criteria. Select Search to view your search results.

Class Search

Subject

Course Number

less than or equal to

299

Course Career

Undergraduate

Mode of Instruction

Show Open Classes Only

☒

Additional Search Criteria

Course Attribute

General Education Requirement

Course Attribute Value

GE AREA: Fine Arts

Meeting Start Time

greater than or equal to

Meeting End Time

less than or equal to

Days of Week

include only these days

Mon

Tues

Wed

Thurs

Fri

Session

Minimum Units

greater than or equal to

Maximum Units

less than or equal to

Course Component

Instructor Last Name

begins with

Class Nbr

?

Course Keyword

?

HOW TO ENROLL IN COURSES

Use the Registration Plan for guidance

1

In your Student Center:

A

Click "**Enroll**"

B

Select "**Fall 2022**"
This is your Enrollment Shopping Cart

Libby Arts's Student Center

Academics

Search

Degree Planner

Enroll

My Academics

My Textbooks

other academic...

Select a term then select Continue.

Term

Career

☐ Spring 2022

Undergraduate

☐ Summer 2022

Undergraduate

☒ Fall 2022

Undergraduate

2

A

If using a **Class #**, enter the **Class #** of each course and verify that it is correct

A

Add to Cart

Enter Class Nbr

2282

Enter

Find Classes

Class Search

Search

Schedule Planner

Fall 2022 Shopping Cart

Your enrollment shopping cart is empty.

3

A

Click "**Next**" to add course to Shopping Cart

PHIL 160 - Ethics and Society

Class Preferences

PHIL 160-03

Lecture

Open

Session

Regular Academic Session

Career

Undergraduate

Enrollment Information

Lower Division

GE AREA: Humanities, Literature, Philosophy, LOTE

Wait List

☐ Wait list if class is full

Grading

Coursework excluded from statistics

Units

3.00

Requirement Designation

GE AREA: C2

Cancel

Next

| Section | Component | Days & Times | Room | Instructor | Start/End Date |
|---------|-----------|------------------------|--------------|-----------------|-------------------------|
| 03 | Lecture | TuTh 11:00AM - 12:15PM | LA5 Room 149 | Max Rosenkrantz | 08/22/2022 - 12/09/2022 |

4

A

Click "**Finish Enrolling**" to add the course. A **green** check mark indicates successful enrollment.

B

A **red "X"** indicates you are not enrolled. Read the error message given. Find a new course, if needed.

Fall 2022 Shopping Cart

| Select | Class | Days/Times | Room | Instructor | Units | Status |
|-------------------------------------|--------------------|------------------------|--------------|----------------|-------|--------|
| <input checked="" type="checkbox"/> | PHIL 160-03 (2282) | TuTh 11:00AM - 12:15PM | LA5 Room 149 | M. Rosenkrantz | 3.00 | |

Cancel

Previous

Finish Enrolling

| Class | Description | Days/Times | Status |
|--------------------|------------------------------|------------------------|--------|
| PHIL 160-03 (2282) | Ethics and Society (Lecture) | TuTh 11:00AM - 12:15PM | |

Error: unable to add class

HAVE QUESTIONS? | Email your ATLAS Advisor